International University Ranking Systems and Their Relevance for the Medical and Health Sciences – A Scoping Review

Adeline Dugerdil*1, Lara Sponagel*1, Awa Babington-Ashaye1 & Antoine Flahault1

Correspondence: Adeline Dugerdil, Campus Biotech, Chemin des Mines 9, 1202 Geneva, Switzerland. E-mail: adeline.dugerdil@unige.ch

Received: June 23, 2022 Accepted: July 28, 2022 Online Published: July 29, 2022

Abstract

Medical and health sciences are disciplines of paramount importance in academia. Universities face a crucial challenge in training qualified health experts for teaching and research in these disciplines. With the globalization of the higher education system, international university ranking systems are an increasingly used tool to assess the excellence of universities and help students and researchers to choose an institution. We conduct a scoping review using *Web of Science* and *Google Scholar* to search for scientific literature written in English, published between January 2019 and March 2022. We aim to understand to what extent international university ranking systems are adapted to the disciplines of medical and health sciences. We select any scientific article addressing international university ranking systems and their indicators or proposing a new international university ranking system or new indicators. We include a total of 55 articles. Among them, 10 articles propose a new university ranking system, nine propose a new method to analyze or improve existing international university ranking systems, three propose new indicator(s), and two propose a new database. Almost all articles include an analysis of existing rankings. We find no article that specifically addresses the ranking of schools of medical or health sciences. This scoping review highlights the absence of a specific international university ranking system designed for the disciplines of medical and health sciences. Future researchers could investigate how to develop discipline-specific indicators and promote a university ranking system dedicated to these disciplines.

Keywords: international University ranking systems, medical sciences, health sciences, public health

1. Introduction

1.1 The Role of International University Ranking Systems and the Importance of the Disciplines of Medical and Health Sciences

International university ranking systems aim to foster the improvement of academic institutions through a "virtuous competition" and are a common reference tool used by various stakeholders in the environment of universities. Their results provide relevant information for policy- and decision-makers on a national and international level in regards to financial and political support (Fauzi et al., 2020). Even though international university ranking systems all share the same objective—to independently and transparently rank higher education institutions on a global scale based on their academic performances—they often have different scopes and indicators with distinct weight-attributions. In addition, these university ranking systems are based on various criteria and data(bases), are developed in different countries with diverse cultural and socioeconomic settings, and therefore often lead to different outcomes when ranking an academic institution (Kayyali, 2020). According to Dill and Soo (2005), the globalization of the higher education system is one of the main contributing factors to the success of rankings. Students and their parents are motivated to choose the best university to proceed in their studies. Thus, university ranking systems find an attentive audience by providing easily interpretable information (Dill & Soo, 2005). In addition, Aguillo et al. (2010) highlighted the scientific context underlying the rationale for ranking higher education institutions, including the need for universities to recruit doctoral students, faculty members, and researchers from around the world to expand their international collaboration. These two factors are strongly influenced by the universities' objectives of finding and justifying funding to ensure their financial stability (Aguillo et al., 2010). Butler (2010) underlined this sensitive topic by quoting the Times Higher Education World University Rankings (THE) editor Ann Mroz: "We are very

^{*}The work was distributed equally.

¹ Institute of Global Health, Faculty of Medicine, University of Geneva, Geneva, Switzerland

much aware that national policy and multimillion-pound decisions are influenced by these rankings" (p. 16). For all these reasons, ranking systems endure over time and are an integral part of the landscape of universities—on a national and international level.

Originally, university ranking systems were created to rank higher education institutions as *one* institution. With increased access, growth, and diversification of higher education institutions, this approach is no longer covering the whole range of modern academia. Accordingly, the demand for discipline-specific ranking systems has increased (Fauzi et al., 2020). This is also true for the fields of medical and health sciences. According to the Oxford language dictionary *Lexico* (2022), medical science is defined as "the branch of science concerned with the study of the diagnosis, treatment, and prevention of disease". Health sciences comprise various disciplines and are defined by the journal *Nature* (2022) as: "Health sciences study all aspects of health, disease and healthcare". In light of recent pandemics, the fields of medical and health sciences are inseparably linked. Furthermore, they have grown and expanded in their relevance as autonomous disciplines as well as one integrated discipline (World Health Organization [WHO], 2022). The increased prominence and relevance of medical and health sciences is also confirmed by Professor Michelle A. Williams, the dean of the Faculty Harvard T.H. Chan School of Public Health (Boston, United States of America). In her graduation ceremony speech in 2021, she highlighted: "The world is realizing that public health is just that—public. That it's everyone's business" (Roeder, 2021).

Consequently, it is important that medical and health sciences receive the academic, financial, and political support needed to further grow and expand. To be able to continue to strive for academic excellence within these disciplines, international university ranking systems are crucial and should address discipline-specific ranking criteria and indicators for the disciplines of medical and health sciences. This is where this scoping review finds its relevance. It is unclear how many existing international university ranking systems address medical and health sciences as specific disciplines; have accordingly adapted indicators, criteria, and weighting of indicators; or if there even exists an international university ranking system created uniquely for medical and health sciences. Therefore, the research question of this scoping review is the following: *Are international university ranking systems focused on and adapted to the disciplines of medical and health sciences?*

1.2 History and overview of international university ranking systems

The first attempts to rank higher education institutions on a national level were introduced in the 1870s in the United States. However, it was not until the 1980s that university ranking systems were developed in a systematic manner. At that time, a first trial to rank universities was introduced by the *US News & World Report's Best Colleges* and gained much prominence. Subsequently, many more national ranking systems were developed (Doğan, 2018). China launched the first international university ranking system in 2003, the *Shanghai Academic Ranking of World Universities (ARWU)*. One year later, the *Times Higher Education-QS Ranking* was developed. A number of international university ranking systems followed (International Ranking Expert Group [IREG], 2022).

As a response to the numerous rankings which have emerged since 2003, the IREG was established by the UNESCO European Center for Higher Education (in Bucharest, Romania) and the Institute for Higher Education Policy (in Washington, USA) in 2004. In 2016, the IREG developed the *Berlin Principles on Ranking of Higher Education Institutions*. These 16 principles represent "a set of principles of quality and good practice in higher education institutions rankings" (IREG, 2022). These principles highlight the importance of the methodological aspect of existing international university ranking systems, especially in regards to the weight-attribution of the different indicators and criteria on which the rankings are based. By establishing those principles, the IREG also addressed the challenge that different ranking systems can lead to different outcomes when ranking the same academic institutions (IREG, 2022).

Table 1. Examp	ple of existing international academic rank	king systems and their application to medical and health		
Publication information: 1. First year 2. Frequency 3. Country	Indicators & weighting	 Addresses medical schools (Yes/No) Addresses public health (PH) schools (Yes/No) Indicators & weighting (for ranking addressing PH schools) 		
The Shanghai I	Ranking / Academic Ranking of World Un	viversities (ARWU) (Shanghai Ranking, 2022)		
1. 2003	I) Quality of Education 1. Alumni of an institution winning Nobel Prizes and Fields Medals —	1. Yes: "Shanghai Ranking's Global Ranking of Academic Subjects" under "Clinical Medicine"		
2. Annual Nobel Prizes and Fields Medals - 10% II) Quality of Faculty		2. Yes: "Shanghai Ranking's Global Ranking of Acader Subjects" under "Public Health"		
o. Cimia	1. Staff of an institution winning Nobel Prizes and Fields Medals – 20%	3. Indicators regarding "Shanghai Ranking's Global Ranking of Academic Subjects 2021," weighting for public health domain:		
	2. Highly Cited Researchers (HiCi) – 20%	a. Q1: Q1 is the number of papers published by an institution in an academic subject in journals with Q1 Journal Impact Factor		

- 1. Papers published in *Nature* and Science - 20%
- 2. Papers indexed in Science Citation Index (SCI) - Expanded and Social Science Citation Index (SSCI) - 20%

IV) Per Capita Performance

1. Per capita academic performance of an institution – 10%

- Quartile during the period of 2015–2019
- **b. CNCI:** Category Normalized Citation Impact (CNCI) is the ratio of citations of papers published to the average citations of papers in the same category, the same year, and same type of journal publication, by an institution in an academic subject during the period of 2015–2019 – 100%.
- c. International collaboration: International collaboration (IC) is an indicator used to evaluate the level of IC in the respective subject between institutions. The ratio of the number of publications that have been found with at least two different countries in addresses of the authors to the total number of publications in the respective subject for an institution during the period of 2015-2019-20%.
- **d. Top:** Top is the number of papers published in top journals in an academic subject for an institution during the period of 2015–2019
- e. Award: Award refers to the total number of the staff of an institution wining a significant award in an academic subject since 1981 - 0%.

The Times Higher Education (THE) World University Rankings (THE, 2022)

1. 2004	I) Teaching (the learning environment) -30%	1. Yes: "World University Rankings by subject" under "Clinical and Health"		
2. Annual	1. Reputation survey – 15%			
_v :	2. Staff-to-student ratio – 4.5%	2. No		
3. United Kingdom	 3. Doctorate-to-bachelor's ratio – 2.25% 4. Doctorates-awarded-to-academic-staff ratio – 6% 	3. N/A* – not addressing public health.		
	5. Institutional income -2.25%			

Publication Indicators & weighting information: 1. First year		 Addresses medical schools (Yes/No) Addresses public health (PH) schools (Yes/No) 		
		3. Indicators & weighting (for ranking addressing PH schools)		
2. Frequency				
3. Country				
	II) Research (volume, income, and reputation) – 30%			
	1. Reputation survey – 18%			
	2. Research income – 6%			
	3. Research productivity – 6%			
	III) Citations (research influence) –30%			
	$ \begin{array}{lll} \textbf{IV)} & \textbf{International} & \textbf{outlook} & \textbf{(staff, students, research)} - 7.5\% \\ \end{array} $			
	1. Proportion of international students -2.5%			
	2. Proportion of international staff – 2.5%			
	3. International collaboration -2.5%			
	$\begin{tabular}{ll} V) & Industry & income & (knowledge transfer) -2.5% \\ \end{tabular}$			
The Quacquareli	li Symonds (QS) World University Rankii	ngs (QS, 2022)		
1. 2004	 Academic Reputation – 40% Employer Reputation – 10% 	1. Yes: "QS World University Rankings by Subject" unde "Medicine"		
2. Annual	3. Faculty–Student Ratio – 20%			
	4. Citations per Faculty – 20%	2. No		
3. United	5. International Faculty Ratio – 5%			
Kingdom	6. International Student Ratio – 5%	3. N/A* – not addressing public health.		
The Ranking We	b of Universities (Webometrics) (Webom	etrics, 2022)		
1. 2004	1. Visibility – 50%	1. No		
	Web contents impact = Number of			
2. Semi-annual	external networks linking to the institution's webpages (normalized	2. No		
3. Spain	and then the maximum value is chosen)	3. N/A* - not addressing public health.		
•	2. Transparency or Openness – 10%			
	Top cited researchers = Number of citations from Top 210 authors			
	3. Excellence or scholar – 40%			
	Top cited papers = Number of papers amongst the top 10% most cited in each one of all 27 disciplines of the full database			

full database

Publication Indicators & weighting information: 1. First year		 Addresses medical schools (Yes/No) Addresses public health (PH) schools (Yes/No) Indicators & weighting (for ranking addressing PH schools) 			
2. Frequency3. Country		(
The National To		nking of Scientific Papers for World Universities			
1. 2007	I) Research Productivity – 25%	1. Yes: subject called "Clinical Medicine"			
2. Annual	1. Number of articles in the past 11 years – 10%	2. Yes:			
	2. Number of articles in the current year – 15%II) Research Impact – 35%	- Subject called "Social Sciences"			
3. Taiwan		- WOS category called "Public, Environmental, & Occupation Health"			
	1. Number of citations in the past 11 years – 15%				
	2. Number of citations in the past 2 years – 10%	3. The same indicators are used for the general ranking as for the specific discipline rankings.			
	3. Average number of citations in the past 11 years – 10%				
	III) Research Excellence -40%				
	1. h-index of the past 2 years -10%				
	2. Number of highly cited papers – 15%				
	3. Number of articles in high-impact journals in the current year -15%				
The SCImago I	institutions Ranking (Scimago Institutions	Rankings, 2022)			
1. 2009	I) Research – 50%	1. Yes: filter for the subject called "Medicine"			
	1. Normalized impact – 13%				
2. Annual	2. Excellence with leadership – 8%	2. Yes: filter for the subject called "Public Health, Environmental, and Occupational Health"			

1. 2009	I) Research – 50%	1. Yes: filter for the subject called "Medicine"
	1. Normalized impact – 13%	
2. Annual	2. Excellence with leadership – 8%	2. Yes: filter for the subject called "Public Health, Environmental,
	3. Output – 8%	and Occupational Health"
3. Spain	4. Scientific leadership – 5%	
	5. Not own journals – 3%	3. The same indicators are used for the general ranking as for the
	6. Own journals – 3%	specific discipline rankings.
	7. Excellence – 2%	
	8. High-quality publications – 2%	
	9. International collaboration -2%	
	10. Open access − 2%	
	11. Scientific talent pool – 2%	
	II) Innovation – 30%	
	1. Innovative knowledge – 10%	
	2. Patents – 10%	
	3. Technological impact – 10%	
	III) Societal – 20%	
	1. Altmetrics – 10%	

Publication information:	Indicators & weighting	1. Addresses medical schools (Yes/No)			
1. First year		2. Addresses public health (PH) schools (Yes/No)			
2. Frequency		3. Indicators & weighting (for ranking addressing PH school			
3. Country					
	2. Inbound links – 5%				
	3. Web size – 5%				
The UI GreenM	letric World University Ranking (The UI)	GreenMetric World University Ranking, 2022)			
1. 2010	1. Setting and infrastructure – 15%	1. No			
	2. Energy and climate change -21%				
2. Annual	3. Waste – 18%	2. No			
	4. Water – 10%				
3. Indonesia	5. Transportation -18%	3. N/A* – not addressing public health.			
	6. Education and research – 18%				
University Rank	king by Academic Performance (URAP) (URAP – University Ranking by Academic Performance, 2022)			
1. 2010	1. Article – 21%	1. Yes: "Fields Ranking," under "Medical and Health Sciences"			
	2. Citation – 21%				
2. Annual	3. Total document − 10%	2. No			
	4. Article impact total – 18%				
3. Turkey	5. Citation impact total -15%	3. N/A* – not addressing public health.			
	6. International collaboration – 15%				

1. 2012	I) Education – 25%
1. 2012	1) Education – 23 %

Based on the academic success of a university's alumni, and measured by the number of a university's alumni who have won prestigious academic distinctions relative to the university's

II) Employability – 25%

Based on the professional success of a university's alumni, and measured by the number of a university's alumni who have held top positions at major companies relative to the university's size.

III) Faculty – 10%

Measured by the number of faculty members who have won prestigious academic distinctions.

IV) Research -40%

- 1. Yes: "CWUR Rankings by Subjects," categories addressing "Medical Ethics," "Medical Informatics," "Medical Laboratory Technology," "Medicine, General, & Internal," "Medicine, Legal," "Medicine, Research, & Experimental"
- **2. Yes:** "CWUR Rankings by Subjects," category addressing "Public, Environmental & Occupational Health"
- **3**. Description of the "CWUR Rankings by Subjects," weighting for specific disciplines not described:
- "The CWUR Rankings by Subject rank the world's leading universities in 227 subject categories, based on the number of research articles in top-tier journals. Data is obtained from Clarivate Analytics (previously the Intellectual Property and Science business of Thomson Reuters)."
- "For a given Subject Category SCi in the Journal Citation Reports (JCR) database, journals are sorted according to **the product** Π **of their Eigenfactor and Article Influence Score**, from largest to smallest. A list Li of journals with non-zero Π can then be obtained.

2. Annual

Emirates

3. United Arab

Publication information
1. First year
A E

Indicators & weighting

- 1. Addresses medical schools (Yes/No)
- 2. Addresses public health (PH) schools (Yes/No)
- 3. Indicators & weighting (for ranking addressing PH schools)

- 2. Frequency
- 3. Country
- 1. Research output: measured by the total number of research papers – 10%
- High-quality publications: measured by the number of research papers appearing in top-tier journals -10%
- 3. Influence: measured by the number of research papers appearing in highly influential journals – 10%
- 4. Citations: measured by the number of highly-cited research papers – 10%

If Ni is the total number of articles in Li listed in the most recent edition of JCR, the journals chosen are the ones with the highest Π in Li and containing between them 0.25 Ni articles in total. Repeating this algorithm, we obtain 227 lists Ji of the top journals for all Subject Categories in JCR."

- "Using the Science Citation Index Expanded and the Social Sciences Citation Index databases, an institution's pre-final score in a given Subject Category SCi is given by log (ni + 1), where ni is the institution's number of "Article" publications in Ji during the last 10 full years. Pre-final scores are then scaled to the top performing institution to arrive at final scores."

US News Best Global Universities Rankings (US News Best Global Universities Rankings, 2022)

1.2014

I) Reputation Indicators – 25%

- 1. Global research reputation 12.5%
- 2. Annual
- 2. Regional research reputation –

3. USA

II) Bibliometric Indicators – 65%

- 1. Publications 10%
- 2. Books -2.5%
- 3. Conferences -2.5%
- 4. Normalized citation impact 10%
- 5. Total citations -7.5%
- 6. Number of publications that are among the 10% most cited – 12.5%
- 7. Percentage of total publications that are among the 10% most cited – 10%
- International collaboration relative to country – 5%
- 9. International collaboration 5%

III) Scientific Excellence Indicators -10%

- 1. Number of highly cited papers that are among the top 1% most cited in their respective field – 5%
- 2. Percentage of total publications that are among the top 1% most highly cited papers – 5%

1. Yes: "Best Global Universities for Clinical Medicine"

- **2. Yes:** two specific rankings:
- "Best Global Universities for Public, Environmental and Occupational Health" (subjects: epidemiology, hygiene and health; parasitic diseases and parasitology; tropical medicine; industrial medicine; occupational medicine; infection control; and preventive medicine, resources on environmental health, cancer causes and control, aviation, aerosol, and wilderness medicine)
- "Best Global Universities for Social Sciences and Public Health" (subjects: social policy, political science, education, demographics, law, public health and administration, ethics, social aspects of health, and addiction)
- 3. Indicators regarding the "Best Global Universities for Public, Environmental and Occupational Health":
- 1. Global research reputation N/A*
- 2. Regional research reputation N/A*
- **3. Publications** 12.5%
- 4. Books N/A*
- **5. Conferences** 10%
- **6. Normalized citation impact** 10%
- 7. Total citations -15%
- 8. Number of publications that are among the 10% most cited 15%
- 9. Percentage of total publications that are among the 10% $most\ cited-7.5\%$
- 10. Number of highly cited papers that are among the top 1% most cited in their respective field -7.5%
- 11. Percentage of total publications that are among the top 15

Publication information: 1. First year 2. Frequency 3. Country	Indicators & weighting	 Addresses medical schools (Yes/No) Addresses public health (PH) schools (Yes/No) Indicators & weighting (for ranking addressing PH schools) 		
		most highly cited papers – 7.5%		
		12. International collaboration (relative to country) -7.5%		
		13. International collaboration -7.5%		
		Indicators regarding the "Best Global Universities for Social Sciences and Public Health":		
		1. Global research reputation -12.5%		
		2. Regional research reputation -12.5%		
		3. Publications – 17.5%		
		4. Books $-N/A*$		
		5. Conferences $- N/A*$		
		6. Normalized citation impact – 7.5%		
		7. Total citations – 12.5%		
		8. Number of publications that are among the 10% most cited -12.5%		
		9. Percentage of total publications that are among the 10% most cited -5%		
		10. Number of highly cited papers that are among the top 1% most cited in their respective field -5%		
		11. Percentage of total publications that are among the top 15 most highly cited papers -5%		

We created a table of the 10 most relevant international ranking systems. The aim of this table is to establish whether and how existing international university ranking systems address the disciplines of medical and health sciences, with what methodology, which indicators and weighting of those indicators and whether the methodology is specifically adapted to the field of medical and health sciences. We selected the rankings included in this table based on the relevance established through the screening of the scientific literature for this review.

Because the fields of medical and health sciences encompass various different disciplines and because the authors work in the field of public health, we chose the discipline of public health as an example to elaborate how existing international university ranking systems may or may not adapt their methodologies to a specific discipline within the field of medical and health sciences. Through the selected examples of international university ranking systems, it could be noted that only a few of the existing global university ranking systems change the weighting of their indicators in regards to a specific discipline (for example in the case of public health: the *ARWU*). None of them adapt their indicators specifically to the discipline of public health. This highlights the lack of discipline-specific rankings and weight adjustments of indicators for academic disciplines in the field of medical and health sciences.

2. Methodology

2.1 Search Strategy

We conducted a scoping review of scientific literature to identify and analyze the existing international academic ranking systems for higher education institutions as well as their respective indicators. We used *Web of Science* and *Google Scholar* to perform the search of relevant publications, which was conducted between February and March

12. International collaboration (relative to country) -5%

13. International collaboration -5%

^{*}Note regarding abbreviation: "N/A" means "not applicable."

2022 by two researchers from the University of Geneva, Switzerland. Included literature were scientific articles, books, and conference summaries.

The scoping review was based on three different search rounds with distinct sets of keywords. We kept the first set broad to search for existing international university institutional ranking systems. We narrowed down the second search round by adding to the existing set of keywords the term "medical schools" and the third round by adding the terms "health sciences" and "medical sciences." We used the same sets of keywords for each round for both databases. The keywords can be found in Appendix A.

For *Web of Science*, we screened all the articles identified with each set of keywords (a total of 485 articles). For *Google Scholar*, we limited the screening to the first 1,000 articles for each set of keywords (a total of 3,000 articles). The initial screening was based on the title (and in case of doubt, on the abstract) of each scientific article, which had to include or address international university ranking systems.

2.2 Inclusion and Exclusion Criteria

A broad scope of scientific literature (scientific article, book chapter, conference summary) was considered for this review. The literature had to be written in English and be published within the past 3 years (2019–2021, including the start of 2022 because this review was conducted during the months of February and March 2022). They had to address the subject of international academic ranking systems (either in general or specifically addressing medical or health sciences). Therefore, we included any scientific article addressing existing international university ranking systems, their indicators or articles proposing a new international university ranking system, or possible new indicators. National university ranking systems were not considered (a minimum of two countries had to be addressed by the scientific investigation). We only confirmed the final time-frame criteria after the first screening because it was initially unknown whether the different sets of keywords would provide sufficient results or not.

For the screening, we applied the following exclusion criteria: literature not published in the past 3 years, articles not written in English, articles that did not address the topic of academic ranking systems, or articles that only focused on national ranking systems. Additionally, we excluded literature solely assessing the personal academic ranking of members of universities and not the performance of the universities themselves or literature only addressing the ranking of medical departments in the university hospitals and not on the universities. Various websites of the best-known international university ranking systems were not part of the review itself, but we still analyzed them to extract data on their methodology to deepen the understanding of existing international university ranking systems. A table summarizing the inclusion and exclusion criteria can be found in Appendix B.

2.3 Data Extraction

For the data extraction and the removal of duplicates, we used *EndNote 20* software. After removing all the duplicates and applying the time-frame criteria, we screened the remaining articles based on title and abstract by applying the inclusion and exclusion criteria to assess the eligibility for full-text reading. In a second step, we read the included articles and extracted relevant information (using an *Excel* software, 2022 version). Details regarding the extracted information of the included articles can be found in Appendix C. Further information can be found in the Prisma chart (Figure 1).

2.4 Prisma Chart

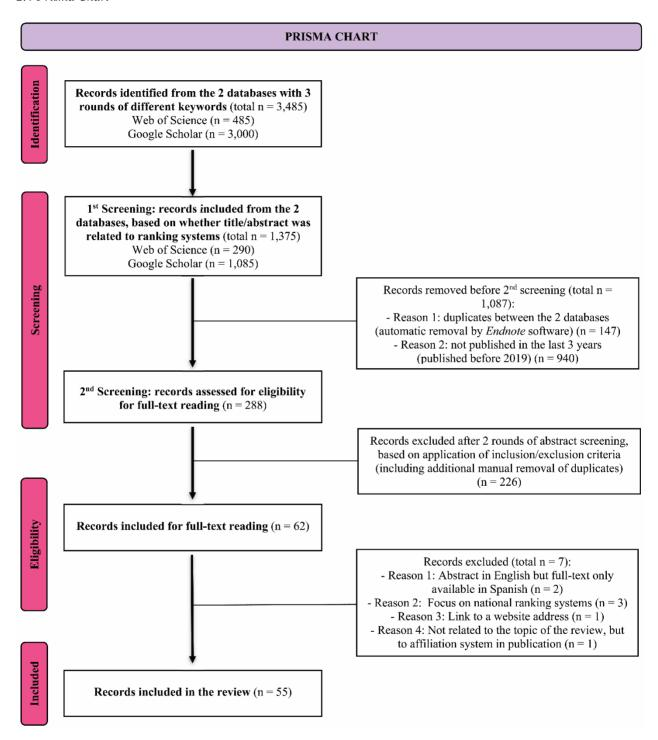


Figure 1. Scoping review Prisma chart

3. Results

We reviewed and included a total of 55 scientific articles, book chapters, or conference summaries for full-text reading and data extraction.

3.1 Background (Problems Addressed)

We created six different categories of "problems addressed" and classified articles per those categories (Table 2).

The most addressed category was problems in relation to the methodology of existing international university ranking systems (addressed 38 times). Most prominent in this regard were "Challenges associated with indicators/criteria" (addressed 12 times), followed by "Divergences in methodologies of different ranking systems" (addressed seven times) and "Challenges associated with weighting of indicators/criteria" (addressed six times). The "Lack of inclusion of certain indicators" and the "Lack of analysis of methodologies of international university ranking systems" (both addressed five times) as well as the "Lack of transparency/validity/coverage" (addressed three times) completed this category.

The categories "Universities" and "Socio-economic environment/Political influence" were both addressed 16 times. In the "Universities" category, the "Influence of ranking systems on university policy" was the most prominent (addressed seven times). The "Overflow of/influence on scientific output," the "Reinforcing reputational factors or prestige," and "Publication-purchase/Data manipulation" were each addressed three times. In regards to the "Socio-economic environment/Political influence" category, for instance, the "Influence on policy makers" was addressed seven times and the "Influence on funding" was only addressed three times.

General challenges of university ranking systems (pros and cons, what they actually measure, etc.) were addressed a total of nine times (most of them addressed general challenges except one article that addressed the overflow of existing international university ranking systems).

The Western focus of existing international university ranking systems was also an important topic (addressed eight times). The focus in this category was on the lack of adaptation of existing ranking systems to non-Western contexts (addressed five times) as well as on the favouritism of scientific output written in English and not in other languages (addressed three times).

Table 2. Background (problems addressed) addressed by the articles included in the scoping review.

Background (problems addressed)	N° Articles	Article reference number
Methodology	Total (n=38)	
Challenges associated with indicators/criteria	12	5, 6, 13, 14, 24, 25, 35, 45, 47, 48, 53, 54
Divergences in methodologies of different ranking systems	7	2, 23, 29, 37, 42, 47, 50
Challenges associated with weighting of indicators/criteria	6	5, 6, 14, 15, 44, 45
Lack of inclusion of certain indicators	5	13, 35, 43, 46, 48
Lack of analysis of methodologies of international university ranking systems	5	7, 16, 35, 41, 50
Lack of transparency/validity/coverage	3	8, 26, 40
Universities	Total (n=16)	
Influence of ranking systems on university policy	7	10, 19, 27, 33, 34, 39, 44
Overflow of/influence on scientific output	3	3, 38, 54
Reinforcing reputational factors or prestige	3	33, 41, 46
Publication-purchase/data manipulation	3	37, 40, 55
Socio-economic environment/Political influence	Total (n=16)	
Influence on policy makers	7	2, 21, 34, 39, 40, 44, 50
Influence of socio-economic environment on ranking systems	6	21, 22, 34, 36, 47, 49
Influence on funding	3	21, 39, 40
General challenges (e.g.: pros and cons, shortcomings)	Total (n=9)	
General challenges	8	7, 15, 28, 31, 32, 40, 49, 51
Overflow of different ranking systems	1	18

Background (problems addressed)		N° Articles	Article reference number
Western focus (e.g.: publication location, languages)		Total (n=8)	
Lack of adaptation to non-Western universities		5	1, 12, 17, 23, 52
Favouritism of research written in English		3	1, 11, 23
Bibliometric/digital challenges		Total (n=7)	
Challenges associated bibliometrics/webometrics/scientometrics	with	3	4, 23, 30
Challenges associated with social media		2	11, 46
Limitations of bibliometric indicators		1	9
Challenges with digital technology		1	20

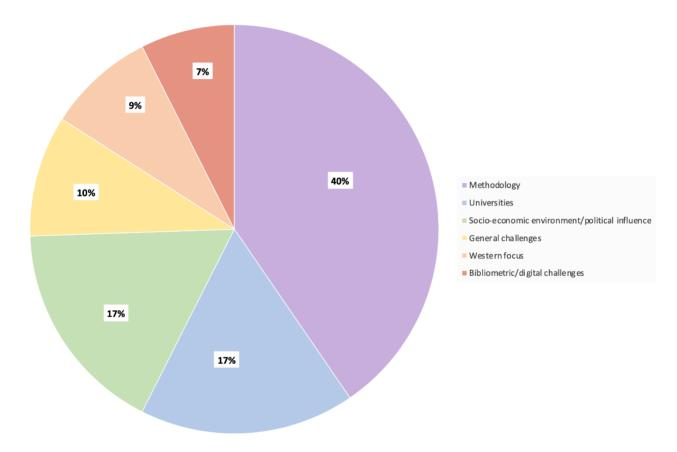


Figure 2. Background (problems addressed) in percentage.

3.2 Objectives (Types of Scientific Investigations)

We created five different categories for "Objectives (types of scientific investigations)." The included literature could again be matched with multiple categories.

In total, 10 articles (or book chapters/conference summaries) proposed a new ranking system, nine proposed a new method or approach to analyze or improve existing international university ranking systems, three proposed new indicator(s), and two proposed a new database. Almost all the documents included an analysis or a review, and around half of them were solely an analysis or a review (which means they did not propose any new indicator, database, methodology, or ranking system).

In regards to the new ranking systems proposed, only one of them was aggregated from existing university ranking systems (the other nine were developed de novo). Weight attribution and indicators also played a major role when

developing new ranking systems (each of them was addressed three times). Less prominent was the focus on challenges associated with research output (this was addressed twice) and the development of international university ranking systems to non-Western contexts (addressed only once).

In the category "Proposal new method/approach to analyze/improve rankings," the focus was mostly on the databases, indicators, and algorithms (which were addressed six times). The role of sustainability was addressed twice, and the goal to improve rankings in non-Western countries was only addressed once.

The most common type of scientific investigation was focusing on methodologies, indicators, or data sources of existing international university ranking systems (addressed 15 times). Reviews of challenges were also addressed often (nine times), as were analyses on the impact of scientometric, bibliometric, and webometric indexes on scientific progression and analyses of specific indicators (both addressed seven times). The impact of existing university ranking systems on policy makers was addressed seven times. Less often, articles about the interaction of existing ranking systems (addressed four times) and analyses about the research output in non-Western countries (addressed three times) were found. The impact of languages of websites and social media of universities on international university ranking systems and the improvement of credibility of the ranking processes analyzed were only addressed once.

Table 3. Objectives (type of scientific investigation) addressed by the articles included in the scoping review.

Objectives (types of scientific investigations)	N° Articles	Article reference number
Analysis/review	Total (n=53)	
Of existing international university ranking systems and their methodologies/indicators/data sources	15	7, 10, 16, 18, 23, 26, 27, 28, 35, 40, 41, 45, 50, 51, 55
Of challenges (e.g., globalization, geopolitics) of existing international university ranking systems, including their strengths and weaknesses	9	19, 29, 31, 32, 37, 40, 45, 49, 51
Of impact of scientometric/webometric/bibliometric indexes on scientific progression and ranking of universities	7	3, 4, 9, 30, 33, 49, 53
Of specific indicators in existing international university ranking systems	7	43, 44, 46, 47, 48, 53, 54
Of impact of existing international university ranking systems on policy makers	6	19, 20, 22, 30, 36, 39
Of existing international university ranking systems and their interaction with one another (different outcomes with different ranking systems)	4	8, 10, 20, 42
Of impact of research output in non-Western countries on rating in existing international university ranking systems	3	1, 12, 52
Focused on improving credibility of ranking process of international university ranking systems	1	8
Of impact of languages of websites/social media of universities on international university ranking systems	1	11
Proposal new ranking system	Total (n=10)	
Focused on weight attribution of indicators	3	5, 15, 21
Focused on new indicators (e.g., performance of different educational levels, combination of different existing indicators, sustainability)	3	13, 14, 46
Focused on challenges associated with research output of universities	2	6, 33
Aggregated ranking from existing ones	1	2
Tailored to non-Western countries	1	17

Objectives (types of scientific investigations)	N° Articles	Article reference number
Proposal new method/approach to analyze/improve rankings	Total (n=9)	
Focused on databases/indicators/algorithms	6	23, 34, 38, 41, 43, 44
Focused on sustainability	2	22, 39
Focused on non-Western countries	1	1
Proposal new indicator	Total (n=3)	24, 25, 36
Proposal new database	Total (n=2)	1, 30

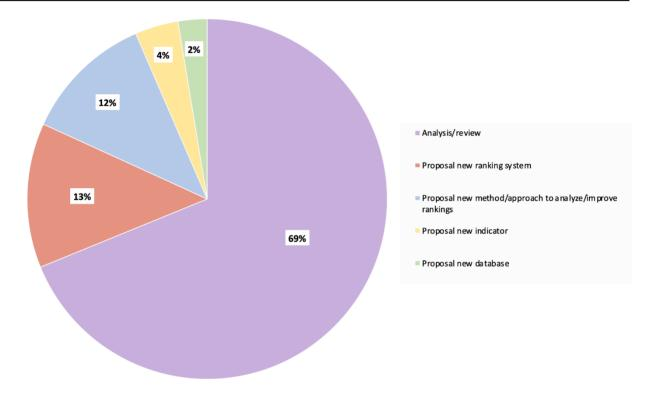


Figure 3. Objectives (types of scientific investigations) in percentage.

3.3 Innovation Factor

Ten new international university ranking systems were proposed in total for that category. Approximately half of those new ranking systems were based solely on bibliometric indicators. Many of these new ranking systems are based on preexisting rankings, either by integrating part of their indicators or by aggregating preexisting ranking systems (details can be found in Appendix C). In general, the weight attribution of indicators and the development of new indicators were most commonly the basis for the development of new international university ranking systems. Yet, only in three out of the 55 papers were discipline-specific indicators found.

3.4 General Information Extracted from the Included Literature

The three most cited existing international university ranking systems are the *ARWU*, the *THE*, and the *QS*. All of the included papers are based on an international scope (which means the document addressed at least two countries). However, some articles focused specifically on the Arabic world, Eastern Europe, or Southeast Asia. In regards to the authors of the articles, they came from all over the world (details can be found in Appendix C).

3.5 Discipline-Specific Focus

The vast majority of the included literature was not specifically addressing medical or health disciplines. However, three exceptions can be highlighted. One article has the aim to evaluate the h-index to identify young medical researchers with future potential in research, using an example of a medical faculty in South Africa. A second article has the objective to perform bibliographic comparisons among three databases and addresses the medical faculty in a

way that they recognize health sciences as an individual research discipline within the search engine. The last article highlights that the capacity to produce good research seems to be concentrated partially in the field of medical sciences in Southeast Asian countries. No included document was particularly focused on medical schools. Furthermore, no international university ranking system specifically designed for medical schools or health sciences could be identified.

4. Discussion

In this scoping review we investigated the role of the disciplines of medical and health sciences in existing international university ranking systems. The results highlight that there does not exist an international university ranking system specifically adapted to or designed for the disciplines of medical and health sciences, or at least not found per the methodology used in this research. Furthermore, existing international university ranking systems lack discipline-specific adaptations to the field of medical and health sciences.

To address this lack of discipline-specific university ranking systems in the field of medical and health sciences, we have identified three main barriers: 1. Methodological challenges and shortcomings of existing international university ranking systems, 2. The influence of the ranking systems on university policy and scientific output, and 3. The lack of inclusion of the socio-economic environment into the development of international university ranking systems.

4.1 Methodological Challenges and Shortcomings

In this scoping review we have identified methodological shortcomings and challenges of existing international university ranking systems as the main subject addressed in scientific research in this area as well as the main burden in the development of discipline-specific international university ranking systems. The identified methodological challenges and shortcomings include problems associated with indicators, the divergences in the methodologies of various university ranking systems, as well as the lack of transparency of those methodologies applied. This is also confirmed by many researchers, including Qureshi and Daud (2021), who highlighted for example the controversial methodologies.

First, we have identified challenges associated with the weighting of indicators as a repeated criticism. This is also confirmed by other researchers, such as Stoupas et al. (2021), who indicated that the choice and weighting of indicators often occur on an arbitrary basis, and that, as a consequence, university ranking systems tend to "compare apples-to-oranges" (p. 244). Subsequently, there exists an affiliated risk that these university ranking systems are diverted from their primary purpose and used by the general public without in-depth knowledge to compare incomparable factors.

The lack of inclusion of certain indicators in existing international university ranking systems is the second main methodological challenge identified by this review. For example, online education, which has grown in its importance tremendously since the COVID-19 pandemic, is only mentioned once. The same applies to sustainability. Even though there is a whole ranking system dedicated to sustainability (the UI GreenMetric Ranking), its resonance remains rather low compared to other existing ranking systems. As highlighted by Muñoz-Suárez et al. (2020), universities "must integrate the sustainable development concept" because this topic currently represents a significant weakness of many universities (p. 2). According to Holmes (2021), the inclusion of "third mission indicators" in ranking systems, indicators which include basically anything other than teaching and research, is a current discussion (Holmes, 2021, p. 134). These few examples underline the importance of having university ranking systems that do not only include bibliometric or research-focused indicators but also criteria that assess other factors such as sustainability, gender equality, or informatic tools for online education, especially for the development of discipline-specific rankings.

4.2 International University Ranking Systems as Policy Guides for Universities and Impact on Scientific Output

The risk that university ranking systems, instead of being consulted as information resources, become policy guides for universities or have an impact on the scientific output is another of the main barriers to developing discipline-specific university ranking systems. As quoted by Nassa and Arora (2021) (citing Taylor et al., 2007), "In any case, it [ranking systems] should not dictate university policy, either at a national or institutional level" (p. 5). According to Holmes (2021), ranking systems are not only increasing in their number, but they are also becoming more sophisticated, now often including standardization and field normalization (Holmes, 2021). This point underlines once again the need for all the stakeholders in the environment of universities to have competent knowledge of the existing international university ranking systems and their methodologies to be able to use them effectively and to avoid unwanted impact on university policy or research output. Accordingly, some attempts at

external validation have been made because several rankings are now audited (for example, the *THE* Ranking is audited by the accounting firm PricewaterhouseCoopers) (Holmes, 2021). Our results showed that these issues are identified but not sufficiently addressed. Therefore, existing ranking systems and their methodologies are reinforced. This is a barrier to the development of discipline-specific international university ranking systems.

4.3 Lack of Inclusion of Socio-Economic Environment

The third barrier to the development of discipline-specific university ranking systems is the lack of inclusion of the socio-economic and geopolitical environment of different countries in existing international university ranking systems. Many of the existing international university ranking systems are developed in high-income countries. Therefore, there is always an inherent bias within the structure of those rankings, which are mainly focused on the socio-economic and cultural context of the Western world. The question as to how to overcome this bias bears many challenges. Not only do existing international university ranking systems need to be adapted to non-Western and low- and middle-income contexts, but their structures, methodology, indicators, databases, and application of criteria should be adapted to a more international and diverse setting that resonates with the different contexts and countries. Like many authors, Stoupas et al. (2021) also noted that existing ranking systems promote universities of English-speaking countries. Selten et al. (2020) demonstrated the same result: English-speaking universities have an advantage on the research performance scale. This was also pointed out by Kassim et al. (2020), who explained why a new ranking specialized to Asian countries (called *ASIANur*) should be developed, highlighting three preexisting economic, demographic, and academic strengths in Asia. This last example shows that efforts are being made to counter this inherent flaw.

However, it is important to note that following these various criticisms, several teams have tried to propose innovative solutions. For example, Kudela (2021) proposed a new methodology that allows universities to choose the respective weighting of each indicator to optimize their own rankings. Another team based in Jordan developed a database focused on the Arab-context (called *eMarefa* database), together with a new indicator called *Arcif* (Al-Shorbaji, 2020).

4.4 The Example of Public Health

Only when university ranking systems are created specifically for a certain discipline or address them in a specific manner can indicators be refined and address those challenges in a more comprehensive approach. This was rarely addressed by the literature included in this scoping review. As we have seen in Table 1, there is no such thing as a discipline-specific ranking. If we once again look at the example of the discipline of public health, we see that some rankings do rank public health schools (ARWU, NTU, SCimago, CWUR, US News Rankings), but with criteria and weightings common to other disciplines. We believe that this is a major weakness of most of the existing international university ranking systems. It is true that creating discipline-specific rankings would take considerable resources, but we believe that this is the only way to obtain a robust ranking: ranking systems should definitely be adapted on a discipline-by-discipline basis. To illustrate this, let us again take the example of the Shanghai Ranking's Global Ranking of Academic Subjects 2021 for schools of public health. This ranking takes into account five indicators with different weightings (Q1 - 100%, CNCI - 100%, Top - 100%, IC - 20%, Award - 0%). It seems appropriate that the Award indicator should not be given any weight because it is rare for a public health researcher to win a Fields Medal or a Nobel Prize, given these categories are only remotely related to the potential subject of research in this field. Nevertheless, what should we think of the weighting of the international collaboration indicator? Is international collaboration not of paramount importance in public health and relatively underestimated by a weighting of 20%? Why does this ranking not include parameters concerning sustainability or gender equality, given the importance of this subject in the discipline of public health? Why are bibliometric indicators, which can be developed in great detail in certain rankings, summarized globally by only three indicators in a domain where academic research is primordial? These are some of the questions we can raise in regards to this university ranking system applied to the public health domain.

4.5 Link to the Disciplines of Medical and Health Sciences

The ongoing COVD-19 pandemic has highlighted the importance of the interdisciplinary and transnational exchange between different actors of the medical and health field. In that sense, quality education is a requisite element not only for pandemic prevention, preparedness, and response, but also in the general view of population health. The medical and health sciences disciplines play a prominent role in our societies, whether from an individual point of view or from a global point of view. This bears a challenge to achieve the "highest attainable standard of health" as defined by the WHO constitution (1946), which is "one of the fundamental rights of every human being without distinction of race, religion, political belief, economic or social condition" (p. 1). Furthermore, these disciplines

represent an absolute necessity for the future of humanity, whether it be at the human, animal, or global level. As defined by the U.S. Centers for Disease Control and Prevention, "One Health is an approach that recognizes that the health of people is closely connected to the health of animals and our shared environment" (2022). Supporting academic excellence and research in the different disciplines that approach this topic is therefore essential. To promote and encourage the development of medical and health sciences as leading disciplines, the development of a specific ranking for schools of medical and health sciences is mandatory.

4.6 Strengths and Limitations of This Review and Future Perspectives

According to our results, no recent articles about the ranking of medical or health schools could be found. This review therefore highlights the need to develop a specific university ranking system designed for or adapted to medical and health sciences. Furthermore, to our knowledge this study appears to be the first to investigate the need for adapted university ranking systems in this field. Because many stakeholders in the landscape of academia rely on global university ranking systems, the quality assessment of higher education institutions in the fields of medical and health sciences is of great importance. We believe that the methodology used in this research avoided major biases in the analysis conducted.

This scoping review has several limitations. First, all the articles included were written in English. Therefore, some relevant publications in other languages may not have been included. However, this choice was made to improve coherence within the search strategy. A second limitation could be the choice of only two databases (*Web of Science* and *Google Scholar*). These databases are developed by high-income countries and focus mainly on scientific output produced in English. Still, owing to the limitations of resources and the scope of this review, the literature research had to be limited to the two search engines mentioned (which still cover a wide range of diverse scientific research output). Another limitation is that this research only focused on international ranking systems because one could argue that a national ranking system for medical and health sciences could have been developed in a specific country and that this could have been missed by this scoping review. Furthermore, the literature search was only limited to the past 3 years, which could exclude certain possibly relevant scientific articles published before 2019.

5. Conclusion

This scoping review has highlighted the existing lack of an international university ranking system specifically designed for higher education schools of medical and health sciences. Future researchers could investigate how to develop indicators (and their weighting) specific to the field of medical and health sciences and thus promote a university ranking system dedicated to these disciplines.

References

- Aguillo, I. F., Bar-Ilan, J., Levene, M., & Ortega, J. L. (2010). Comparing university rankings. *Scientometrics*, 85(1), 243–256. https://doi.org/10.1007/s11192-010-0190-z
- Al-Shorbaji, N. (2020). Measuring Knowledge Production in Arabic Using Arcif: Statistical Indicators and Impact Factor. In *Higher Education in the Arab World: Research and Development*. https://doi.org/10.1007/978-3-030-80122-9 7
- Butler, D. (2010). University rankings smarten up. Nature, 464(7285), 16–17. https://doi.org/10.1038/464016a
- Centers for Disease Control and Prevention (CDC). (2022). *One Health Basics | One Health | CDC*. CDC. Retrieved May 19, 2022 from https://www.cdc.gov/onehealth/basics/index.html
- Dill, D. D., & Soo, M. (2005). Academic quality, league tables, and public policy: A cross-national analysis of university ranking systems. *Higher Education*, 49(4), 495–533. https://doi.org/10.1007/s10734-004-1746-8
- Dip, J. A. (2021). What does U-multirank tell us about knowledge transfer and research? *Scientometrics*, 126(4), 3011–3039. https://doi.org/10.1007/s11192-020-03838-2
- Doğan, G., & Al, U. (2018). Is it possible to rank universities using fewer indicators? A study on five international university rankings. *Aslib J. Inf. Manag.* https://doi.org/10.1108/AJIM-05-2018-0118
- Fauzi, M. A., Tan, C. N.-L., Daud, M., & Awalludin, M. M. N. (2020). University rankings: A review of methodological flaws. *University Rankings*, 18.
- Holmes, R. (2021). What do global rankings try to measure? Global university ranking methodologies since 2003. *Research Handbook on University Rankings*, 127–136. https://doi.org/10.4337/9781788974981.00018

- Huang, C.-K. (Karl), Neylon, C., Brookes-Kenworthy, C., Hosking, R., Montgomery, L., Wilson, K., & Ozaygen, A. (2020). Comparison of bibliographic data sources: Implications for the robustness of university rankings. *Quantitative Science Studies*, 1(2), 445–478. https://doi.org/10.1162/qss a 00031
- IREG Observatory on Academic Ranking and Excellence. (2004). About us IREG Observatory. *IREG Observatory on Academic Ranking About Us*. Retrieved May 9, 2022, from https://ireg-observatory.org/en/about-us/
- IREG Observatory on Academic Ranking and Excellence. (2004). IREG Inventory of international rankings IREG Observatory. *IREG Inventory on International Rankings*. Retrieved May 9, 2022, from https://ireg-observatory.org/en/initiatives/ireg-inventory-of-international-rankings/
- Kassim, M. A., Damio, S. M., & Omar, A. R. (2020). Conceptualising Higher Education Asianization: ASIANur / *Asian Journal of University Education*. https://doi.org/10.24191/ajue.v17i2.13389
- Kayyali, M. (2020). Pros and Cons of University Rankings. Higher Education, V.
- Kudela, J. (2021). Mixed-Integer Programming Model for Ranking Universities: Letting Universities Choose the Weights. *MENDEL*, 27(1), 41–48. https://doi.org/10.13164/mendel.2021.1.041
- LEXICO. (2022). MEDICAL SCIENCE | Meaning & Definition for UK English | Lexico.com. Oxford English and Spanish Dictionary, Synonyms, and Spanish to English Translator. Retrieved May 19, 2022, from https://www.lexico.com/definition/medical_science
- Lin, W.-C., & Chen, C. (2021). Novel World University Rankings Combining Academic, Environmental and Resource Indicators. *Sustainability*, *13*(24), 13873. https://doi.org/10.3390/su132413873
- Liu, J., Lin, S., Wu, M., & Lyu, W. (2021). Winning and Losing Relationship: A New Method of University Ranking in the Case of Countries along the Belt and Road. *Complexity*, 2021, 1–13. https://doi.org/10.1155/2021/8811668
- Meseguer-Martinez, A., Ros-Gálvez, A., & Rosa-Garcia, A. (2018). Online video impact of world class universities. *Electronic Markets*, 1–14. https://doi.org/10.1007/s12525-018-0315-4
- Muñoz-Suárez, M., Guadalajara, N., & Osca, J. M. (2020). A Comparative Analysis between Global University Rankings and Environmental Sustainability of Universities. *Sustainability*, 12(14), 5759. https://doi.org/10.3390/su12145759
- Nassa, A. K., & Arora, J. (2021). Revisiting Ranking of Academic Institutions. *DESIDOC Journal of Library & Information Technology*, 41(1), 5–19. https://doi.org/10.14429/djlit.41.1.16673
- Nature. (2022). Health sciences—Latest research and news | Nature. *Nature Portfolio*. Retrieved May 19, 2022, from https://www.nature.com/subjects/health-sciences
- NTU Ranking. (2007). The National Taiwan University (NTU) Performance Ranking of Scientific Papers for World Universities. *NTU Rankings Performance Ranking of Scientific Papers of World Universities*. Retrieved May 19, 2022, from http://nturanking.csti.tw/
- Quacquarelly Symonds (QS). (2004). The Quacquarelli Symonds (QS) World University Rankings. *QS Top Universities*. Retrieved May 19, 2022, from https://www.topuniversities.com/
- Qureshi, M. S., & Daud, A. (2021). Fine-grained academic rankings: Mapping affiliation of the influential researchers with the top ranked HEIs. *Scientometrics*, 126(10), 8331–8361. https://doi.org/10.1007/s11192-021-04138-z
- Roeder, A. (2021). Public health is 'more relevant than ever'—News Harvard T.H. Chan School of Public Health. *Harvard T.H. Chan - School of Public Health*. Retrieved May 9, 2022, from https://www.hsph.harvard.edu/news/features/public-health-is-more-relevant-than-ever/
- Roessler, E., & Catacutan, K. (2020). Diversification around Europe performance measuring with regard to different missions. https://doi.org/10.1007/s11233-020-09057-x
- Sarrico, C. S., & Godonoga, A. (2021). Higher education system rankings and benchmarking. In *Research Handbook* on *University Rankings: Theory, Methodology, Influence and Impact*. https://doi.org/10.4337/9781788974981.00025
- Scimago Institutions Rankings. (2009). Institutions and University Rankings | Scimago. *Scimagoir*. Retrieved May 19, 2022, from https://www.scimagoir.com/

- Selten, F., Neylon, C., Huang, C.-K., & Groth, P. (2020). A longitudinal analysis of university rankings. *Quantitative Science Studies*, 1(3), 1109–1135. https://doi.org/10.1162/qss a 00052
- Shanghai Ranking. (2003). The Shanghai Ranking's / Academic Ranking of World Universities (ARWU). *Shanghairanking.com*. Retrieved May 19, 2022, from http://www.shanghairanking.com/
- Stoupas, G., & Sidiropoulos, A. (2021). Multi-dimensional Ranking via Majorization (pp. 276–286). https://doi.org/10.1007/978-3-030-85082-1_24
- Stoupas, G., Sidiropoulos, A., Katsaros, D., & Manolopoulos, Y. (2021). When universities rise (Rank) high into the skyline. *COLLNET Journal of Scientometrics and Information Management*, 15(2), 241–258. https://doi.org/10.1080/09737766.2021.1955419
- The Center for World University Rankings (CWUR). (2012). CWUR | Center for World University Rankings. *Cwur*. Retrieved May 19, 2022, from https://cwur.org
- The UI GreenMetric World University Ranking. (2010). UI GreenMetric. *Greenmetric*. Retrieved May 19, 2022, from https://greenmetric.ui.ac.id/
- Times Higher Education (THE). (2004). The Times Higher Education (THE) World University Rankings. *Times Higher Education (THE)*. Retrieved May 19, 2022, from https://www.timeshighereducation.com/
- URAP University Ranking by Academic Performance. (2010). URAP University Ranking by Academic Performance. *Urapcenter*. Retrieved May 19, 2022, from https://urapcenter.org/
- US News Best Global Universities Rankings. (2014). 2022 Best Universities in the World—US News. *Usnews*. Retrieved May 19, 2022, from https://www.usnews.com/education/best-global-universities/rankings
- Webometrics. (2004). The Ranking Web of Universities (Webometrics). *Webometrics.info*. Retrieved May 19, 2022, from https://www.webometrics.info/en
- World Health Organization (WHO). (1946). Constitution of the World Health Organization. *WHO*. Retrieved May 19, 2022, from https://www.who.int/about/governance/constitution
- World Health Organization (WHO). (2022). List of health emergencies. *WHO*. Retrieved May 9, 2022, from https://www.euro.who.int/en/health-topics/health-emergencies/pages/list-of-health-emergencies
- Zhang, Y., Xiao, Y., Wu, J., & Lu, X. (2021). Comprehensive world university ranking based on ranking aggregation. *Computational Statistics*, *36*(2), 1139–1152. https://doi.org/10.1007/s00180-020-01033-8

Appendices

Appendix A: Keywords used for the literature research

- First round: "university ranking" OR "ranking of university" OR "academic ranking" OR "higher education ranking" OR "ranking academic institutions" OR "ranking educational institutions."
- Second round: ("university ranking" OR "ranking of university" OR "academic ranking" OR "higher education ranking" OR "ranking academic institutions" OR "ranking educational institutions") AND "medical school."
- Third round: ("university ranking" OR "ranking of university" OR "academic ranking" OR "higher education ranking" OR "ranking academic institutions" OR "ranking educational institutions" OR "institutional ranking") AND ("medical sciences" OR "health sciences").

Appendix B: Table summarizing inclusion and exclusion criteria

Inclusion criteria	Exclusion criteria
1. Articles of any type (e.g., scientific article, book chapter, conference summary)	1. Information presented in other formats (e.g., video)
2. Published in English	2. Published in any other languages than English
3. Established/written during the 2019–2022 period	3. Published before 2019
4. About academic ranking systems (e.g., universities, higher education institutions)	4. Not about academic ranking systems (e.g., rankings of other institutions, like hospitals/medical departments)
5. About academic ranking systems concerning medical and health sciences or ranking systems in general	5. Not about academic ranking systems concerning medical and health sciences or ranking systems in general
6. About international academic ranking systems (addressing at least two countries)	6. About a national ranking system only
7. About indicators/criteria used in academic ranking systems	7. Not about indicators/criteria used in academic ranking systems
8. About a proposal of a new academic ranking system or analysis of existing academic ranking systems	8. Not about a proposal of a new academic ranking system or analysis of existing academic ranking systems
9. About the broader scope of academic/institutional ranking (not on the ranking of a specific institution or university)	9. About ranking of one specific institution/university only
10. About institutional ranking (not on academic ranking of the staff/students of an institution)	10. About academic ranking of the staff/students of an institution
11. Official websites of international academic ranking systems	11. All other websites apart from official websites of international academic ranking systems

Appendix C: Table with detailed information on the 55 included articles.

търрен	Appendix C: Table with detailed information on the 33 included articles.				
Article	Background (problems addressed)	Objectives	1. New ranking system proposal		
reference N° & author(s)' nationality		(types of scientific	2. New ranking system description		
	(problems addressed)	investigations)	3. Discipline specific indicators proposal		
			4. Addresses medical faculty		
	Wastern faces Francisian of	Proposal new method - In non-Western countries	1 M-		
1	Western focus - Favouritism of research written in English	Analysis - Of impact of research	1. No 2. N/A*		
1	Western focus - Lack of	output in non-Western countries			
Jordan	adaptation to non-Western	on rating in existing global	3. No 4. No		
	universities	university ranking systems Proposal new database	4. NO		
		110posai new database	1. Yes: The AGUR		
	Methodology - Divergences in		2. Based on graph-based rank aggregation		
2	methodologies of different	D	method: aggregation of the ranking		
China	ranking systems Socio-economic	Proposal new ranking - Aggregated from existing ones	systems USNEWS, ARWU, QS, THE,		
Cillia	environment/political influence	1.581.68mon 110m cimbring ones	URAP (from 2018)		
	- Influence on policy makers		3. No 4. No		
		Analysis Of impact of	1. No		
3	T	Analysis - Of impact of scientometric/webometric/biblio metric indexes on scientific	2. N/A*		
Bosnia and	Universities - Overflow of/influence on scientific output		3. No		
Herzegovina Olymmuchee on scientific output	progression and ranking of universities	4. No			
	Bibliometric or digital	Analysis - Of impact of	1. No		
4	challenges - Challenges	scientometric/webometric/biblio	2. N/A*		
Indonesia,	associated with	metric indexes on scientific	3. No		
East Timor	Bibliometrics/Webometrics/Scie ntometrics	progression and ranking of universities	4. No		
			1. Yes: The Majorized Rainbow Ranking		
_	Methodology - Challenges associated with indicators/criteria	Proposal new ranking -	2. Based on the Rainbow Ranking method		
5	Methodology - Challenges	Proposal new ranking - Focused on weight-attribution of	by using the Majorized Skyline operator		
Greece	associated with weighting of	indicators	3. No		
	indicators/criteria		4. No		
			1. Yes: The Rainbow Ranking		
6	Methodology - Challenges associated with indicators/criteria	Proposal new ranking -	2. Based on and implements the Skyline		
Greece,	Methodology - Challenges	Focused on challenges associated	operator, which extracts the dominating researchers based on bibliometric criteria		
Cyprus	associated with weighting of	with research output of universities	3. No		
	indicators/criteria		4. No		
		Analysis - Of existing global	1. No		
7	Methodology - Lack of analysis of methodologies of global	university ranking systems and	2. N/A*		
Portugal	university ranking systems	their	3. No		
1 ortugui	General challenges	methodologies/indicators/data sources	4. No		
8	Methodology - Lack of		1. No		
Pakistan,	transparency/validity/coverage	Analysis - Of existing global university ranking systems and	2. N/A*		
r akistaii,		and closely rainting by sterilis and			

Article reference N° & author(s)' nationality	Background (problems addressed)	Objectives (types of scientific investigations)	 New ranking system proposal New ranking system description Discipline specific indicators proposal Addresses medical faculty
Saudi Arabia		their interaction with one another (different outcomes with different ranking systems Analysis - Focused on improving credibility of ranking process of global university ranking systems	3. No 4. No
9 South Africa, United Kingdom	Bibliometric or digital challenges - Limitations of bibliometric indicators	Analysis - Of impact of scientometric/webometric/biblio metric indexes on scientific progression and ranking of universities	 No N/A* No Yes: example taken from a medical faculty in South Africa
10 India	Universities - Influence of ranking systems on university-policy	Analysis - Of existing global university ranking systems and their methodologies/indicators/data sources Analysis - Of existing global university ranking systems and their interaction with one another (different outcomes with different ranking systems	1. No 2. N/A* 3. No 4. No
11 Russia	Western focus - Favouritism of research written in English Bibliometric or digital challenges - Challenges associated with Social Media	Analysis - Of impact of languages of websites/social media of universities on global university ranking systems	1. No 2. N/A* 3. No 4. No
12 Russia, China	Western focus - Lack of adaptation to non-Western universities	Analysis - Of impact of research output in non-Western countries on rating in existing global university ranking systems	1. No 2. N/A* 3. No 4. No
13 China, Hong Kong, USA	Methodology - Challenges associated with indicators/criteria Methodology - Lack of inclusion of certain indicators	Proposal new ranking - Focused on new indicators (performance of different educational levels, combination of different existing indicators, sustainability)	 Yes: The "winning and losing" relationship This ranking system aims "to rank colleges and universities by measuring the trend of the talents of colleges and universities" (Liu et al.,2021). No No
14 Taiwan	Methodology - Challenges associated with indicators/criteria Methodology - Challenges associated with weighting of indicators/criteria	Proposal new ranking - Focused on new indicators (performance of different educational levels, combination of different existing indicators,	 Yes: The Novel World University Ranking "The academic indicators are based on a combination of the four sources, which are ARWU, QS, THE, and USNWR, while the

Article		Ohioatinos	1. New ranking system proposal
reference N°	Background	Objectives (types of scientific	2. New ranking system description
& author(s)' nationality	(problems addressed)	investigations)	3. Discipline specific indicators proposal
панопанту			4. Addresses medical faculty
		sustainability)	environmental and resource indicators are mostly based on the World Bank Open Data." (Lin, 2021)
			3. No
			4. No
			1. Yes: The Mixed-Integer Programming Model for Ranking Universities
15 Czech Republic	Methodology - Challenges associated with weighting of indicators/criteria General challenges	Proposal new ranking - Focused on weight-attribution of indicators	2. "This approach alleviates the issue of the "arbitrariness" of the weights used in different rankings – instead of a single value, the individual indicators can have a range of values, and the resulting ranking is left "on the universities themselves"". (Kudela, 2021)
			3. No
			4. No
		Analysis - Of existing global	1. No
16	Methodology - Lack of analysis	university ranking systems and	2. N/A*
Chile	of methodologies of global university ranking systems	their methodologies/indicators/data sources	3. Yes :discipline specific categories (overview)4. Yes
			1. Yes: The ASIANur
17 Malaysia	Western focus - Lack of adaptation to non-Western universities	Proposal new ranking - Tailored to non-Western countries	2. No description of the ranking itself: the article only proposes the idea of a new ranking system for Asian countries but does not develop it further
			3. No 4. No
10		Analysis - Of existing global	1. No
18	General challenges - Overflow	university ranking systems and their	2. N/A*
United Kingdom	of different ranking systems	methodologies/indicators/data sources	3. No 4. No
19 United Kingdom, Australia	Universities - Influence of ranking systems on university-policy	Analysis - Of challenges (f.e. globalization, geopolitics etc.) of existing global university ranking systems (including their strengths and weaknesses) Analysis - Of impact of existing global university ranking systems on policy makers	1. No 2. N/A* 3. No 4. No
20	Bibliometric or digital	Analysis - Of impact of existing	1. No
Latvia, Ukraine	challenges - Challenges with digital technology	global university ranking systems on policy makers	2. N/A* 3. No

Background (problems addressed)	Objectives (types of scientific investigations)	 New ranking system proposal New ranking system description Discipline specific indicators proposal
		4. Addresses medical faculty
	Analysis - Of existing global university ranking systems and their interaction with one another (different outcomes with different ranking systems)	4. No
Socio-economic		1. Yes: The BODR Rank
environment/political influence - Influence on policy makers Socio-economic environment/political influence - Influence on funding Socio-economic environment/political influence	Proposal new ranking - Focused on weight-attribution of indicators	2. "Based partly on research and knowledge transfer indicators from U-multirank data but using data-driven weights. () a new ranking is constructed to rank universities according to their KT and research activities which included 818 universities." (Dip, 2021)
- Influence of socio-economic environment on ranking systems		3. No 4. No
Socio-economic	Analysis - Of impact of existing	1. No
environment/political influence	•	2. N/A*
	Proposal new method - Focused	3. No
	on sustainability	4. No
Methodology - Divergences in methodologies of different ranking systems Western focus - Favouritism of research written in English Western focus - Lack of adaptation to non-Western universities Bibliometric or digital challenges - Challenges associated with Bibliometrics/Webometrics/Scientometrics	Analysis - Of existing global university ranking systems and their methodologies/indicators/data sources Proposal new method - Focused on databases/indicators/algorithms	1. No 2. N/A* 3. No 4. No
M 41 11 (11)		1. No
	Proposal new indicator	2. N/A* 3. No
		3. NO 4. No
		1. No
Methodology - Challenges	Proposal now indicator	2. N/A*
associated with indicators/criteria	1 roposar new muicator	3. No 4. No
	Analysis - Of existing global	1. No
Methodology - Lack of	university ranking systems and	2. N/A*
transparency/vanunty/coverage	their methodologies/indicators/data	3. No
	Socio-economic environment/political influence - Influence on policy makers Socio-economic environment/political influence - Influence on funding Socio-economic environment/political influence - Influence of socio-economic environment on ranking systems Socio-economic environment/political influence - Influence of socio-economic environment/political influence - Influence of socio-economic environment on ranking systems Methodology - Divergences in methodologies of different ranking systems Western focus - Favouritism of research written in English Western focus - Lack of adaptation to non-Western universities Bibliometric or digital challenges - Challenges associated with Bibliometrics/Webometrics/Scie ntometrics Methodology - Challenges associated with indicators/criteria	Analysis - Of existing global university ranking systems and their interaction with one another (different outcomes with different ranking systems) Socio-economic environment/political influence - Influence on policy makers Socio-economic environment/political influence - Influence of socio-economic environment/political influence - Influence of socio-economic environment on ranking systems Socio-economic environment/political influence - Influence of socio-economic environment on ranking systems Socio-economic environment/political influence - Influence of socio-economic environment on ranking systems Methodology - Divergences in methodologies of different ranking systems Mestern focus - Lack of adaptation to non-Western universities Mestern focus - Lack of adaptation to non-Western universities Bibliometric or digital challenges - Challenges associated with Bibliometrics/Webometrics/Scie ntometrics Proposal new method - Focused on databases/indicators/data sources Proposal new method - Focused on databases/indicators/algorithms

Article reference N° & author(s)' nationality	Background (problems addressed)	Objectives (types of scientific investigations)	 New ranking system proposal New ranking system description Discipline specific indicators proposal Addresses medical faculty
		sources	4. No
27 Germany	Universities - Influence of ranking systems on university-policy	Analysis - Of existing global university ranking systems and their methodologies/indicators/data sources	1. No 2. N/A* 3. No 4. No
28 Indonesia	General challenges	Analysis - Of existing global university ranking systems and their methodologies/indicators/data sources	1. No 2. N/A* 3. No 4. No
29 Ecuador, Spain	Methodology - Divergences in methodologies of different ranking systems	Analysis - Of challenges (f.e. globalization, geopolitics etc.) of existing global university ranking systems (including their strengths and weaknesses)	1. No 2. N/A* 3. No 4. No
30 Mexico, USA	Bibliometric or digital challenges - Challenges associated with Bibliometrics/Webometrics/Scie ntometrics	Analysis - Of impact of scientometric/webometric/biblio metric indexes on scientific progression and ranking of universities Analysis - Of impact of existing global university ranking systems on policy makers Proposal new database	1. No 2. N/A* 3. No 4. No
31 Malaysia, Saudi Arabia	General challenges	Analysis - Of challenges (f.e. globalization, geopolitics etc.) of existing global university ranking systems (including their strengths and weaknesses)	1. No 2. N/A* 3. No 4. No
32 Turkey	General challenges	Analysis - Of challenges (f.e. globalization, geopolitics etc.) of existing global university ranking systems (including their strengths and weaknesses)	1. No 2. N/A* 3. No 4. No
33 Australia	Universities - Influence of ranking systems on university-policy Universities - Reinforcing reputational factors/prestige	Analysis - Of impact of scientometric/webometric/biblio metric indexes on scientific progression and ranking of universities Proposal new ranking - Focused on challenges associated with research output of universities	 Yes: no name Proposal of "two simple rankings based on citation count and open access status" to reinforce the robustness of existing global university ranking systems (Huang et al., 2020) Yes: It recognizes health sciences as individual research discipline within the search enginges Yes
34	Universities - Influence of	Proposal new method - Focused	1. No

Article reference N° & author(s)' nationality	Background (problems addressed)	Objectives (types of scientific investigations)	 New ranking system proposal New ranking system description Discipline specific indicators proposal Addresses medical faculty
Spain, Turkey	ranking systems on university-policy Socio-economic environment/political influence - Influence on policy makers Socio-economic environment/political influence - Influence of socio-economic environment on ranking systems	on databases/indicators/algorithms	2. N/A* 3. No 4. No
35 Malaysia, New Zealand	Methodology - Challenges associated with indicators/criteria Methodology - Lack of inclusion of certain indicators Methodology - Lack of analysis of methodologies of global university ranking systems	Analysis - Of existing global university ranking systems and their methodologies/indicators/data sources	1. No 2. N/A* 3. No 4. No
36 Spain	Socio-economic environment/political influence - Influence of socio-economic environment on ranking systems	Analysis - Of impact of existing global university ranking systems on policy makers Proposal new indicator	1. No 2. N/A* 3. No 4. No
37 India	Methodology - Divergences in methodologies of different ranking systems Universities - Publication-purchase/data manipulation	Analysis - Of challenges (f.e. globalization, geopolitics etc.) of existing global university ranking systems (including their strengths and weaknesses)	1. No 2. N/A* 3. No 4. No
38 The Netherlands	Universities - Overflow of/influence on scientific output	Proposal new method - Focused on databases/indicators/algorithms	1. No 2. N/A* 3. No 4. No
39 United Kingdom	Universities - Influence of ranking systems on university-policy Socio-economic environment/political influence - Influence on policy makers Socio-economic environment/political influence - Influence on funding	Analysis - Of impact of existing global university ranking systems on policy makers Proposal new method - Focused on sustainability	1. No 2. N/A* 3. No 4. No
40 Saudi Arabia	Methodology - Lack of transparency/validity/coverage Universities - Publication-purchase/data manipulation Socio-economic environment/political influence	Analysis - Of existing global university ranking systems and their methodologies/indicators/data sources Analysis - Of challenges (f.e. globalization, geopolitics etc.) of	1. No 2. N/A* 3. No 4. No

-			
Article reference N° & author(s)' nationality	Background (problems addressed)	Objectives (types of scientific investigations)	 New ranking system proposal New ranking system description Discipline specific indicators proposal Addresses medical faculty
	- Influence on policy makers Socio-economic environment/political influence - Influence on funding General challenges	existing global university ranking systems (including their strengths and weaknesses)	
41 Spain	Methodology - Lack of analysis of methodologies of global university ranking systems Universities - Reinforcing reputational factors/prestige	Analysis - Of existing global university ranking systems and their methodologies/indicators/data sources Proposal new method - Focused on databases/indicators/algorithms	1. No 2. N/A* 3. No 4. No
42 Spain, USA	Methodology - Divergences in methodologies of different ranking systems	Analysis - Of existing global university ranking systems and their interaction with one another (different outcomes with different ranking systems)	1. No 2. N/A* 3. No 4. No
43 Italy, United Kingdom, Spain	Methodology - Lack of inclusion of certain indicators	Analysis - Of specific indicators in existing global university ranking systems Proposal new method - Focused on databases/indicators/algorithms	1. No 2. N/A* 3. No 4. No
44 United Kingdom, Canada	Methodology - Challenges associated with weighting of indicators/criteria Universities - Influence of ranking systems on university-policy Socio-economic environment/political influence - Influence on policy makers	Analysis - Of specific indicators in existing global university ranking systems Proposal new method - Focused on databases/indicators/algorithms	1. No 2. N/A* 3. No 4. No
45 Italy	Methodology - Challenges associated with indicators/criteria Methodology - Challenges associated with weighting of indicators/criteria	Analysis - Of existing global university ranking systems and their methodologies/indicators/data sources Analysis - Of challenges (f.e. globalization, geopolitics etc.) of existing global university ranking systems (including their strengths and weaknesses)	1. No 2. N/A* 3. No 4. No
46 Spain	Methodology - Lack of inclusion of certain indicators Universities - Reinforcing reputational factors/prestige	Analysis - Of specific indicators in existing global university ranking systems Proposal new ranking -	 Yes: The H1000 index "Based on the ranking of around 400 universities according to their youtube performance" (Meseguer-Martinez et al,

Article reference N° & author(s)' nationality	Background (problems addressed)	Objectives (types of scientific investigations)	 New ranking system proposal New ranking system description Discipline specific indicators proposal Addresses medical faculty
	Bibliometric or digital challenges - Challenges associated with Social Media	Focused on new indicators (performance of different educational levels, combination of different existing indicators, sustainability)	2019) 3. No 4. No
47 Serbia	Methodology - Challenges associated with indicators/criteria Methodology - Divergences in methodologies of different ranking systems Socio-economic environment/political influence - Influence of socio-economic environment on ranking systems	Analysis - Of specific indicators in existing global university ranking systems	1. No 2. N/A* 3. No 4. No
48 China	Methodology - Challenges associated with indicators/criteria Methodology - Lack of inclusion of certain indicators	Analysis - Of specific indicators in existing global university ranking systems	1. No 2. N/A* 3. No 4. No
49 Hungary	Socio-economic environment/political influence - Influence of socio-economic environment on ranking systems General challenges	Analysis - Of challenges (f.e. globalization, geopolitics etc.) of existing global university ranking systems (including their strengths and weaknesses) Analysis - Of impact of scientometric/webometric/biblio metric indexes on scientific progression and ranking of universities	1. No 2. N/A* 3. No 4. No
50 Mauritius	Methodology - Divergences in methodologies of different ranking systems Methodology - Lack of analysis of methodologies of global university ranking systems Socio-economic environment/political influence - Influence on policy makers	Analysis - Of existing global university ranking systems and their methodologies/indicators/data sources	1. No 2. N/A* 3. No 4. No
51 Slovenia	General challenges	Analysis - Of existing global university ranking systems and their methodologies/indicators/data sources Analysis - Of challenges (f.e. globalization, geopolitics etc.) of existing global university ranking systems (including their strengths and weaknesses)	1. No 2. N/A* 3. No 4. No

Article reference N° & author(s)' nationality	Background (problems addressed)	Objectives (types of scientific investigations)	 New ranking system proposal New ranking system description Discipline specific indicators proposal Addresses medical faculty
52 Malaysia, Canada	Western focus - Lack of adaptation to non-Western universities	Analysis - Of impact of research output in non-Western countries on rating in existing global university ranking systems	1. No 2. N/A* 3. No 4. Yes: The analysis of the AUN research prominence shows that ASEAN capacity to produce excellent research seems to be concentrated in the fields of Engineering and Medical sciences and is at greater risk in some areas than in others.
53 Turkey	Methodology - Challenges associated with indicators/criteria	Analysis - Of impact of scientometric/webometric/biblio metric indexes on scientific progression and ranking of universities Analysis - Of specific indicators in existing global university ranking systems	1. No 2. N/A* 3. No 4. No
54 Spain, Australia	Methodology - Challenges associated with indicators/criteria Universities - Overflow of/influence on scientific output	Analysis - Of specific indicators in existing global university ranking systems	1. No 2. N/A* 3. No 4. No
55 Australia	Universities - Publication-purchase/data manipulation	Analysis - Of existing global university ranking systems and their methodologies/indicators/data sources	 No N/A* Yes: tourism and other hospitality, sport, leisure No

^{*}Note regarding abbreviation: "N/A" means "not applicable".

Appendix D: References of the 55 articles included in the scoping review

- 1. Al-Shorbaji, N. (2020). Measuring Knowledge Production in Arabic Using Arcif: Statistical Indicators and Impact Factor. *Higher Education in the Arab World: Research and Development*. https://doi.org/10.1007/978-3-030-80122-9 7
- 2. Zhang, Y., Xiao, Y., Wu, J., & Lu, X. (2021). Comprehensive world university ranking based on ranking aggregation. *Computational Statistics*, *36*(2), 1139–1152. https://doi.org/10.1007/s00180-020-01033-8
- 3. Zerem, E., & Kunosic, S. (2021). Influence of Scientometry on Academic Promotion and Ranking of Universities. *International Journal on Biomedicine and Healthcare*, 9(4), 264. https://doi.org/10.5455/ijbh.2021.9.264-268
- 4. Wahyuningrum, T., Kartiko, C., & Soares, T. G. (2021). Evaluating Excellence Webometric's Criteria Weight using Consistent Fuzzy Preference Relation Method. In *The 2021 International Conference on Computer, Control, Informatics and Its Applications* (pp. 117–121). Association for Computing Machinery. https://doi.org/10.1145/3489088.3489112
- 5. Stoupas, G., & Sidiropoulos, A. (2021). Multi-dimensional Ranking via Majorization (pp. 276–286). https://doi.org/10.1007/978-3-030-85082-1_24

- 6. Stoupas, G., Sidiropoulos, A., Katsaros, D., & Manolopoulos, Y. (2021). When universities rise (Rank) high into the skyline. *COLLNET Journal of Scientometrics and Information Management*, 15(2), 241–258. https://doi.org/10.1080/09737766.2021.1955419
- 7. Sarrico, C. S., & Godonoga, A. (2021). Higher education system rankings and benchmarking. In *Research Handbook on University Rankings: Theory, Methodology, Influence and Impact*. https://doi.org/10.4337/9781788974981.00025
- 8. Qureshi, M. S., & Daud, A. (2021). Fine-grained academic rankings: Mapping affiliation of the influential researchers with the top ranked HEIs. *Scientometrics*, 126(10), 8331–8361. https://doi.org/10.1007/s11192-021-04138-z
- 9. Ndwandwe, M., Bishop, D. G., Wise, R., & Rodseth, R. (2021). Bibliometrics to assess the productivity and impact of medical research. *South African Journal of Higher Education*, 35(4). https://doi.org/10.20853/35-4-4341
- 10. Nassa, A. K., & Arora, J. (2021). Revisiting Ranking of Academic Institutions. *DESIDOC Journal of Library & Information Technology*, 41(1), 5–19. https://doi.org/10.14429/djlit.41.1.16673
- 11. Moskovkin, V., Munenge, S., Zhang, H., & Sadovski, M. (2021). Structures of THE, QS and ARWU Top 100 universities' websites in different languages and social media accounts: Binary matrix approach. *Malaysian Journal of Library and Information Science*, 26, 37–67. https://doi.org/10.22452/mjlis.vol26no2.3
- 12. Minzaripov, R. G., Fakhrutdinova, A. V., Abakumova, N. N., Xu, S., & Terentyev, I. V. (2021). SCIENTIFIC / EDUCATIONAL COMMUNICATION AND LEADERSHIP ARWU VERSUS MOSIUR. *Revista on Line de Política e Gestão Educacional*, 25(Esp.1), 557–566. https://doi.org/10.22633/rpge.v25iesp.1.14996
- 13. Liu, J., Lin, S., Wu, M., & Lyu, W. (2021). Winning and Losing Relationship: A New Method of University Ranking in the Case of Countries along the Belt and Road. *Complexity*, 2021, 1–13. https://doi.org/10.1155/2021/8811668
- 14. Lin, W.-C., & Chen, C. (2021). Novel World University Rankings Combining Academic, Environmental and Resource Indicators. *Sustainability*, *13*(24), 13873. https://doi.org/10.3390/su132413873
- 15. Kudela, J. (2021). Mixed-Integer Programming Model for Ranking Universities: Letting Universities Choose the Weights. *MENDEL*, 27(1), 41–48. https://doi.org/10.13164/mendel.2021.1.041
- 16. Krauskopf, E. (2021). The Shanghai Global Ranking of Academic Subjects: Room for improvement. *El Profesional de La Información*, e300408. https://doi.org/10.3145/epi.2021.jul.08
- 17. Kassim, M. A., Damio, S. M., & Omar, A. R. (2020). Conceptualising Higher Education Asianization: ASIANur. *Asian Journal of University Education*. https://doi.org/10.24191/ajue.v17i2.13389
- 18. Holmes, R. (2021). What do global rankings try to measure? Global university ranking methodologies since 2003. *Research Handbook on University Rankings*, 127–136. https://doi.org/10.4337/9781788974981.00018
- 19. Gadd, E., Holmes, R., & Shearer, J. (2021). Developing a Method for Evaluating Global University Rankings. *Scholarly Assessment Reports*, *3*(1), 2. https://doi.org/10.29024/sar.31
- 20. Djakona, A., Lavrov, R., Anisimova, L., Koval, O., Polkhovska, M., & Shumaieva, S. (2021). DIGITAL TECHNOLOGIES AND RANKINGS AS TOOLS OF THE COMPETITIVENESS IN THE EDUCATIONAL SERVICES MARKET. *International Journal of Computer Science and Network Security*, 21(11), 49–58. https://doi.org/10.22937/IJCSNS.2021.21.11.7
- 21. Dip, J. A. (2021). What does U-multirank tell us about knowledge transfer and research? *Scientometrics*, *126*(4), 3011–3039. https://doi.org/10.1007/s11192-020-03838-2
- 22. Atici, K. B., Yasayacak, G., Yildiz, Y., & Ulucan, A. (2020). Green University and academic performance: An empirical study on UI GreenMetric and World University Rankings. *Elsevier Enhanced Reader*. https://doi.org/10.1016/j.jclepro.2020.125289
- 23. Altakhaineh, A. R. M., & Zibin, A. (2021). A new perspective on university ranking methods worldwide and in the Arab region: Facts and suggestions. *Quality in Higher Education*, 27(3), 282–305. https://doi.org/10.1080/13538322.2021.1937819

- 24. Wang, X., & Zhang, Z. (2019). Improving the reliability of short-term citation impact indicators by taking into account the correlation between short- and long-term citation impact. *Elsevier Enhanced Reader*. https://doi.org/10.1016/j.joi.2020.101019
- 25. Uslu, B. (2020). A path for ranking success: What does the expanded indicator-set of international university rankings suggest? *Higher Education*, 80(5), 949–972. https://doi.org/10.1007/s10734-020-00527-0
- 26. Selten, F., Neylon, C., Huang, C.-K., & Groth, P. (2020). A longitudinal analysis of university rankings. *Quantitative Science Studies*, *I*(3), 1109–1135. https://doi.org/10.1162/qss a 00052
- 27. Roessler, E., & Catacutan, K. (2020). Diversification around Europe performance measuring with regard to different missions. https://doi.org/10.1007/s11233-020-09057-x
- 28. Prisyanti, A., Nurhayati, O. D., & Widodo, A. P. (2020). Evaluation university ranking system using quacquarelli Symonds and integrated performance measurement system approach. *Journal of Physics: Conference Series*, 1524(1), 012098. https://doi.org/10.1088/1742-6596/1524/1/012098
- 29. Muñoz-Suárez, M., Guadalajara, N., & Osca, J. M. (2020). A Comparative Analysis between Global University Rankings and Environmental Sustainability of Universities. *Sustainability*, 12(14), 5759. https://doi.org/10.3390/su12145759
- 30. Loyola-González, O., Medina-Pérez, M. A., Valdez, R. A. C., & Choo, K.-K. R. (2020). A Contrast Pattern-Based Scientometric Study of the QS World University Ranking. *IEEE Access*, 8, 206088–206104. https://doi.org/10.1109/ACCESS.2020.3037665
- 31. Khan, H., Mohammad Shah, K. A., Khalid, J., Harnmal, M. A. A., & Ali, A. J. (2020). Globalization and University Rankings: Consequences and Prospects. *International Journal of Higher Education*, 9(6), 190. https://doi.org/10.5430/ijhe.v9n6p190
- 32. Kayyali, M. (2020). Pros and Cons of University Rankings. Higher Education, V.
- 33. Huang, C.-K. (Karl), Neylon, C., Brookes-Kenworthy, C., Hosking, R., Montgomery, L., Wilson, K., & Ozaygen, A. (2020). Comparison of bibliographic data sources: Implications for the robustness of university rankings. *Quantitative Science Studies*, *1*(2), 445–478. https://doi.org/10.1162/qss_a_00031
- 34. Ferrer-Sapena, A., Erdogan, E., Jiménez-Fernández, E., Sánchez-Pérez, E. A., & Peset, F. (2020). Self-defined information indices: Application to the case of university rankings. *Scientometrics*, 124(3), 2443–2456. https://doi.org/10.1007/s11192-020-03575-6
- 35. Fauzi, M. A., Tan, C. N.-L., Daud, M., & Awalludin, M. N. (2020). University rankings: A review of methodological flaws. *University Rankings*, 18.
- 36. Benito, M., Gil, P., & Romera, R. (2020). Evaluating the influence of country characteristics on the Higher Education System Rankings' progress. *Journal of Informetrics*, 14(3), 101051. https://doi.org/10.1016/j.joi.2020.101051
- 37. Aithal, P. S., & Suresh Kumar, P. M. (2020). Global Ranking and Its Implications in Higher Education. Scholedge International Journal of Business Policy & Governance ISSN 2394-3351, 7(3), 25. https://doi.org/10.19085/sijbpg070301
- 38. van Raan, A. (2019). Measuring Science: Basic Principles and Application of Advanced Bibliometrics. In W. Glänzel, H. F. Moed, U. Schmoch, & M. Thelwall (Eds.), *Springer Handbook of Science and Technology Indicators* (pp. 237–280). Springer International Publishing. https://doi.org/10.1007/978-3-030-02511-3_10
- 39. Torabian, J. (2019). Revisiting Global University Rankings and Their Indicators in the Age of Sustainable Development. *Sustainability: The Journal of Record*, *12*(3), 167–172. https://doi.org/10.1089/sus.2018.0037
- 40. Sayed, O. H. (2019). Critical Treatise on University Ranking Systems. *Open Journal of Social Sciences*, 07(12), 39–51. https://doi.org/10.4236/jss.2019.712004
- 41. Safón, V. (2019). Inter-ranking reputational effects: An analysis of the Academic Ranking of World Universities (ARWU) and the Times Higher Education World University Rankings (THE) reputational relationship. *Scientometrics*, 121(2), 897–915. https://doi.org/10.1007/s11192-019-03214-9
- 42. Robinson-Garcia, N., Torres-Salinas, D., Herrera-Viedma, E., & Docampo, D. (2019). Mining university rankings: Publication output and citation impact as their basis. *Research Evaluation*, 28, 232–240. https://doi.org/10.1093/reseval/rvz014

- 43. Pozzi, F., Manganello, F., Passarelli, M., Persico, D., Brasher, A., Holmes, W., Whitelock, D., & Sangrà, A. (2019). Ranking Meets Distance Education: *The International Review of Research in Open and Distributed Learning*, 20(5), 42–63. https://doi.org/10.19173/irrodl.v20i5.4391
- 44. Pinar, M., Milla, J., & Stengos, T. (2019). Sensitivity of university rankings: Implications of stochastic dominance efficiency analysis. *Education Economics*, 27(1), 75–92. https://doi.org/10.1080/09645292.2018.1512560
- 45. Perchinunno, P., & Ricci, V. (2019). International Rankings: A Tool for Comparing Universities Through the Construction of Weighted Indicators (pp. 145–155). https://doi.org/10.1007/978-3-030-24305-0_12
- 46. Meseguer-Martinez, A., Ros-Gálvez, A., & Rosa-Garcia, A. (2018). Online video impact of world class universities. *Electronic Markets*, 1–14. https://doi.org/10.1007/s12525-018-0315-4
- 47. Lukić, N., & Tumbas, P. (2019). Indicators of global university rankings: The theoretical issues. 24, 43–54. https://doi.org/10.5937/StraMan1903043L
- 48. Liu, Z., Moshi, G., & Awuor, C. (2019). Sustainability and Indicators of Newly Formed World-Class Universities (NFWCUs) between 2010 and 2018: Empirical Analysis from the Rankings of ARWU, QSWUR and THEWUR. *Sustainability*, 11, 2745. https://doi.org/10.3390/su11102745
- 49. Kosztyán, Z. T., Banász, Z., Csányi, V. V., & Telcs, A. (2019). Rankings or leagues or rankings on leagues? Ranking in fair reference groups. *Tertiary Education and Management*, 25(4), 289–310. https://doi.org/10.1007/s11233-019-09028-x
- 50. Hosier, M., & Hoolash, B. K. (2019). The effect of methodological variations on university rankings and associated decision-making and policy. *Studies in Higher Education*, 44, 1–14. https://doi.org/10.1080/03075079.2017.1356282
- 51. Hauptman Komotar, M. (2019). Global university rankings and their impact on the internationalisation of higher education. *European Journal of Education*, *54*. https://doi.org/10.1111/ejed.12332
- 52. Erfanmanesh, A., Zohoorian-Fooladi, N., & Abrizah, A. (2019). *The ASEAN University Network Research Performance: A Meso-level Scientometric Assessment.*
- 53. Doğan, G., & Al, U. (2018). Is it possible to rank universities using fewer indicators? A study on five international university rankings. *Aslib Journal of Information Management*, 71. https://doi.org/10.1108/AJIM-05-2018-0118
- 54. Docampo, D., & Cram, L. (2019). Highly cited researchers: A moving target. *Scientometrics*, 118. https://doi.org/10.1007/s11192-018-2993-2
- 55. Buckley, R. (2019). Tourism publications as newly tradeable commodities: Academic performance, prestige, power, competition, constraints and consents. *Annals of Tourism Research*, 74, 121–133. https://doi.org/10.1016/j.annals.2018.11.004

Copyrights

Copyright for this article is retained by the author(s), with first publication rights granted to the journal.

This is an open-access article distributed under the terms and conditions of the Creative Commons Attribution license (http://creativecommons.org/licenses/by/4.0/).